PD MidiTrap G-25

Product Booklet

Code: 28922530

PD MidiTrap G-25 contains

- 50 prepacked disposable PD MidiTrap™ columns containing
 3.5 mL of Sephadex™ G-25 resin
- 4 adapters
- · Instructions for use

Purpose

PD MidiTrap G-25 columns are prepacked and designed for rapid, convenient sample clean-up of proteins and other large biomolecules (>5000 M_c).

PD MidiTrap G-25 columns can be used in a wide range of applications such as desalting, buffer exchange and removal of low-molecular weight compounds



Table of contents

1.	Principle	2
2.	Advice on handling	4
3.	Safety precautions	6
4.	Column assembly	6
5.	Gravity protocol	7
6.	Spin protocol	8
7.	Recovery and desalting capacity	9
8.	Column characteristics	10
9.	Ordering information	11

1 Principle

PD MidiTrap G-25 columns contain *Sephadex G-25 resin*, which allows rapid *group separation* of high molecular weight substances from low molecular weight substances.

PD MidiTrap G-25 columns are used for desalting, buffer exchange and sample clean up. Small molecules like salt, free labels and other impurities are efficiently separated from the high molecular weight substances of interest.

The chromatography technique is gel filtration and molecules are separated on the basis of differences in size

- Molecules larger than the largest pores in the Sephadex matrix are excluded from the matrix and are eluted first, in or just after the void volume. The void volume is the column volume outside the Sephadex matrix.
- Molecules smaller than the largest pores in the Sephadex matrix
 will penetrate the pores to varying extent. They have a larger
 accessible column volume than the large molecules and therefore
 they elute after the large molecules just before one total column
 volume of buffer has passed through the column.

Group separation can be made using two different protocols, gravity protocol and spin protocol.

GE provides an assortment of sample clean-up products. The different formats available are summarized in Table 1.

Table 1 Product overview

Clean Up product	Exclusion limit, M _r	Bed volume	Sample volume gravity protocol ¹	Sample colume spin protocol ¹
PD SpinTrap™ G-25	5000	0.5 mL	-	100 to 180 μL
PD MultiTrap™ G-25	5000	0.5 mL	-	70 to 130 μL
PD MiniTrap™ G-25	5000	2.1 mL	0.1 to 0.5 mL	0.2 to 0.5 mL
PD MidiTRap™ G-25	5000	3.5 mL	0.5 to 1.0 mL	0.75 to 1.0 mL
PD-10 Desalting Columns	5000	8.3 mL	1.0 to 2.5 mL	1.75 to 2.5 mL
PD MiniTrap G-10	700	2.1 mL	0.1 to 0.3 mL	-
PD MidiTrap G-10	700	5.3 mL	0.4 to 1.0 mL	-

¹ Recommended sample volumes.

2. Advice on handling

Protocol selection

The separation can be made using two different protocols, gravity protocol or spin protocol, see Table 2 for protocol overview.

Gravity protocol

The liquid passes through the column by gravity force.

- There is a slightly higher recovery and desalting capacity using aravity protocol compared to when using the spin protocol.
- The applied sample is diluted.

Spin protocol

Additional gravity force is added by spinning the column in a centrifuge for some protocol steps

• There is no dilution of the sample.

Table 2 Protocol overview

Protocol	Sample volume	Elution buffer	Dilution factor	Desalting capacity
Gravity	0.5-1.0 mL	1.5mL	1.5 times ¹	>98%
Spin	0.75-1.0 mL	None	None	>90%

¹ Two times dilution valid if 1.0 mL sample volume is used.

Recovery

The recovery of applied amount sample is dependent on type of protein or other biomolecule. Typically the recovery is in the range 70—90%. An increase in sample concentration can improve recovery.

Equilibration

- It is critical to equilibrate the column since UV absorbing stabilizers are used in column packing.
- Equilibration is most conveniently made by gravity also when using the spin protocol.

Sample Application

- The MidiTrap column is intended for sample volumes up to 1.0 mL.
- For sample volumes less than 1.0 mL, allow the sample to enter the packed bed completely and then add equilibration buffer (stacker volume) so that the total volume of sample and buffer added equals 1.0 mL.
- Allow the sample to enter the packed bed completely before any addition of buffer for elution

Elution

• For higher recoveries, use stacker volumes (spin protocol).

Centrifugation

 For better result if using a fixed angle rotor centrifuge: Put the columns in same direction in all centrifugation steps (spin protocol).

3 Safety precautions

Always use normal personal protection devices like gloves and safety glasses when handling PD MidiTrap G-25 columns.



WARNING: The column storage solution, 0.15% Kathon™ GG/ICP biocide, is potentially allergenic. Use gloves when discarding the storage solution.

4 Column assembly

For use in the spin protocol the PD MidiTrap G-25 column should be assembled with adapter and collection tube as shown in Fig 1.

Note: This column assembly may also be used for convenient handling of columns when using the gravity protocol.

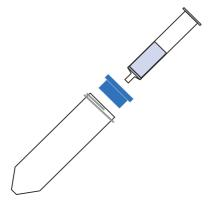


Fig 1. Assembly of column, adapter and collection tube.

5 Gravity protocol



1 PD MidiTrap G-25 preparation

- Remove the top cap and pour off the column storage solution.
- Remove the bottom cap.

2 Column equilibration

- Fill up the column with equilibration buffer and allow the equilibration buffer to enter the packed bed completely.
- Repeat twice.
- Discard the flow-through.

 ${f Note:}$ About 15 mL equilibration buffer should be used in total for all three steps.

3 Sample application

- \bullet Add maximum 1.0 mL of sample to the column.
- For sample volumes less than 1.0 mL, add equilibration buffer to adjust the volume up to 1.0 mL after the sample has entered the packed bed completely.
- Let the sample or equilibration buffer enter the packed bed completely.
- Discard the flow-through.

4 Elution

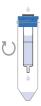
- Place a test tube for sample collection under the column.
- Elute with 1.5 mL buffer and collect the eluate. A typical elution profile is shown in Fig 2

6 Spin protocol



1 PD MidiTrap G-25 preparation

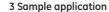
- Remove the top cap and pour off the column storage solution.
- Remove the top filter using forceps.
- Remove the bottom cap.
- Put the PD MidiTrap G-25 into a 50 mL collection tube by using the column adapter, see Fig 1



2 Column equilibration

- Fill up the column with equilibration buffer and allow the equilibration buffer to enter the packed bed completely.
- Repeat once.
- Discard the flow-through.
- Fill up the column a third time with equilibration buffer and spin down at 1000 × g for 2 minutes.
- Discard the flow-through.
 Note: About 15 mL equilib

Note: About 15 mL equilibration buffer should be used in total for all three steps.



 Add sample (0.75—1.0 mL) slowly in the middle of the packed bed.



4 Elution

- Place the PD MidiTrap G-25 into a new 50 mL collection tube.
- Elute by centrifugation 1000 × g for 2 minutes.
- Collect the eluate.

7 Recovery and desalting capacity

The following experiment is included as an example of a desalting experiment using the gravity protocol. A PD MidiTrap G-25 column was equilibrated with MilliQ $^{\text{TM}}$ water. 1 mL of bovine serum albumin 1 mg/mL) in 1M NaCl was applied onto the column. The protein recovery was 95% and the desalting capacity was above 98%, see Fig 2.

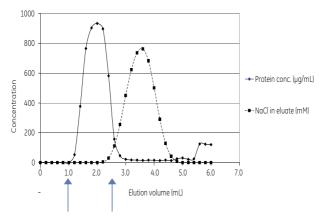


Fig 2. Removal of NaCl from albumin solution with PD MidiTrap G-25. The albumin is eluted in volume fractions between 1.0 to 2.5 mL (indicated by arrows).

8 Column characteristics

Matrix	Sephadex G-25 resin
Particle size range	85 to 260 µm
Packed bed dimensions	1.3 × 2.6 cm (3.5 mL)
Maximum sample volume	1.0 mL
Volume of eluted sample gravity	1.5 mL
Volume of eluted sample spin	1.0 mL
Desalting Capacity	>90%
Exclusion limit	M _r 5000
Chemical stability	All commonly used buffers
Working pH range	2—13
Storage temperature	+4 to - 30°C
Storage solution	0.15% Kathon CG/ICP biocide

9 Ordering information

Product	Pack size	Code No.
PD MidiTrap™ G-25	50	28-9180-08

Related products	Pack size	Code No.
PD-10 Desalting Columns	30	17-0851-01
PD SpinTrap G-25	50	28-9180-04
PD MultiTrap G-25	4×96 -well filter plates	28-9180-06
PD MiniTrap G-25	50	28-9180-07
PD MiniTrap G-10	50	28-9180-10
PD MidiTrap G-10	50	28-9180-11
MiniSpin Adapter	10	28-9232-44
HiTrap™ Desalting	$5 \times 5 \text{ mL}$	17-1408-01
HiTrap Desalting ¹	100 × 5 mL	11-0003-29
HiPrep™ 26/10 Desalting	1 × 53 mL	17-5087-01
HiPrep 26/10 Desalting	4 × 53 mL	17-5087-02

 $^{^{\}mathrm{1}}$ Pack size available by special order

www.gelifesciences.com/trap

GE Healthcare Bio-Sciences AB Björkgatan 30 751 84 Uppsala Sweden

GE monogram, SpinTrap, MultiTrap, MiniTrap, MidiTrap, HiTrap, HiPrep, and Sephadex are trademarks of GE Healthcare companies.

Kathon is a trademark of Dow Chemical Co., MilliQ is a trademark of Merck KGaA

All third party trademarks are the property of their respective owners. © 2007—2016 General Electric Company – All rights reserved. First published Sep. 2007

All goods and services are sold subject to the terms and conditions of sale of the company within GE Healthcare which supplies them. A copy of these terms and conditions is available on request. Contact your local GE Healthcare representative for the most current information.

GE Healthcare Europe GmbH Munzinger Strasse 5, D-79111 Freiburg, Germany

GE Healthcare UK Ltd Amersham Place Little Chalfont Buckinghamshire, HP7 9NA UK

GE Healthcare Bio-Sciences Corp., 100 Results Way Marlborough MA 01752 USA

GE Healthcare Dharmacon, Inc., 2650 Crescent Dr, Lafayette, CO 80026 USA

HyClone Laboratories, Inc., 925 W 1800 S, Logan UT 84321 USA

GE Healthcare Japan Corporation Sanken Bldg. 3-25-1, Hyakunincho Shinjuku-ku, Tokyo 169-0073 Japan

